Pathways





for Villa Rosa Designs Fabric 62"x 70"

Dark Fabric....3 yards or 12 fat quarters Light Fabric....3 yards or 12 fat quarters

Binding.... 15% yd


Cut


Cut 12 dark 17" squares

Cut 12 light 17" squares


Sew


Mark a diagonal line across the back of the Light 17" squares. Place a Light and Dark 17" square right sides together. Stitch ¼" on each side of line, cut on the line, and press open to make half square triangles. Trim HST's to 16". Follow the diagrams to cut 8 vertical 2"x 16" strips from each





HST. Rearrange the pieces and sew together to make 12 blocks in each direction.





Assemble

Lay out blocks per diagram and sew together in 6 rows of four blocks each. Note placement of light and dark to form pathways. Join rows.



VíllaRosaDesígns.com © 2020 Bonnie Bechtol

